## Travel information

#### oyster

Oyster cards are accepted for journeys made within fare zones 1-9, please note Iver to Reading stations are located outside of fare zones and Oyster cards are not accepted.

Contactless can be used across the entire Elizabeth line, »))

For more information about fares please visit: tfl.gov.uk/fares

Scan QR codes for **Timetables** 









# Looking to the future of the **Elizabeth line**

The next phases of opening the Elizabeth line will integrate services from the east and west into the new central tunnels and stations bringing additional benefits to those travelling to and from the east and west. This connection brings the three railways together and enables services from Reading and Heathrow through to Abbey Wood and Shenfield.

## **Journey times**

Liverpool Street - Paddington	11 mins
Liverpool Street - Shenfield	43 mins
Liverpool Street -	
Tottenham Court Road	6 mins
Paddington - Abbey Wood	29 mins
Paddington - Canary Wharf	17 mins
Paddington - Heathrow	34 mins
Paddington - Reading	60 mins

Journey times are approximate.

## Accessibility



Elizabeth line level access guide

rding areas are marked in the middle of all platforms



#### Step-free access from train to street

Elizabeth line platforms at these stations have level access from train to street.

Bond Street Canary Wharf Custom House Farringdon

Whitechapel

Liverpool Street Woolwich

Paddington lizabeth line Statio Tottenham

Heathrow 🛧

All Terminals

Court Road

#### Step-free access from platform to street

Elizabeth line platforms at these stations require a boarding ramp from train to platform.

Before you board the train here, request a ramp for the station where you plan to get off by pressing the information button on any Help Point or speaking to a member of staff

Abbey Wood	Hayes & Harlington	Seven Kings
Acton Main Line	<b>Ilford</b> Step-free coming soon	Shenfield
Brentwood	lver	Slough
Burnham	Langley	Southall
Chadwell Heath	Liverpool Street National Rail Station 辛	Stratford
Ealing Broadway	Maidenhead	Taplow
Forest Gate	Manor Park	Twyford
Gidea Park	Maryland	West Drayton
Goodmayes	Paddington National Rail Station 辛	West Ealing
Hanwell	Reading	
Harold Wood	Romford	

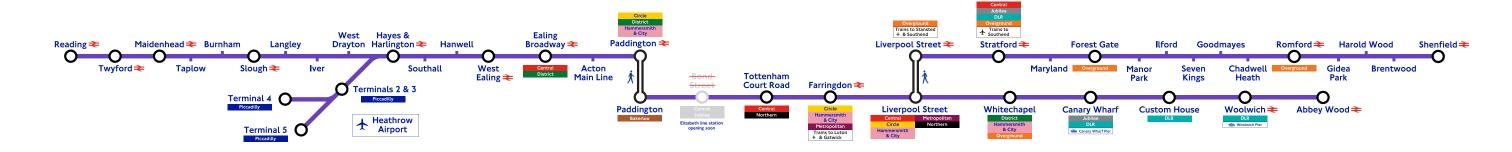


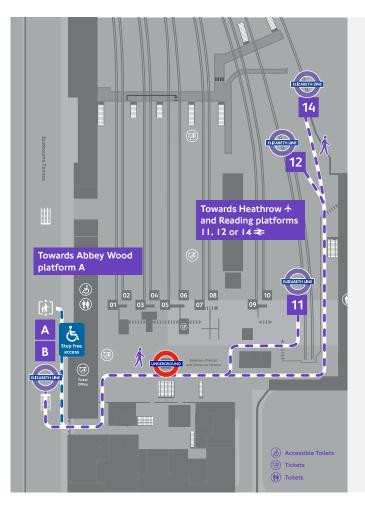
# Welcome to the **Elizabeth line**



MAYOR OF LONDON

### Continuing your journey on the Elizabeth line at Paddington and Liverpool Street.





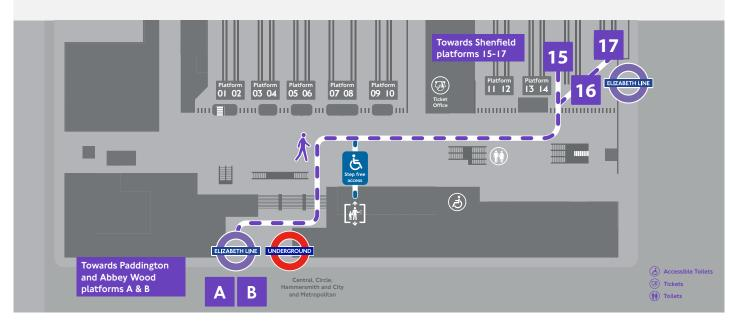
### Paddington

**Elizabeth line services towards** Heathrow  $\bigstar$  and Reading depart from Paddington National Rail platforms 11, 12 or 14 ₹

**Elizabeth line services towards** Abbey Wood via Central London depart from platform A

### **Liverpool Street**

**Elizabeth line services towards** Shenfield depart from Liverpool Street National Rail platforms 15 - 17 ₹



**Elizabeth line services towards** Paddington and Abbey Wood depart from platforms A & B